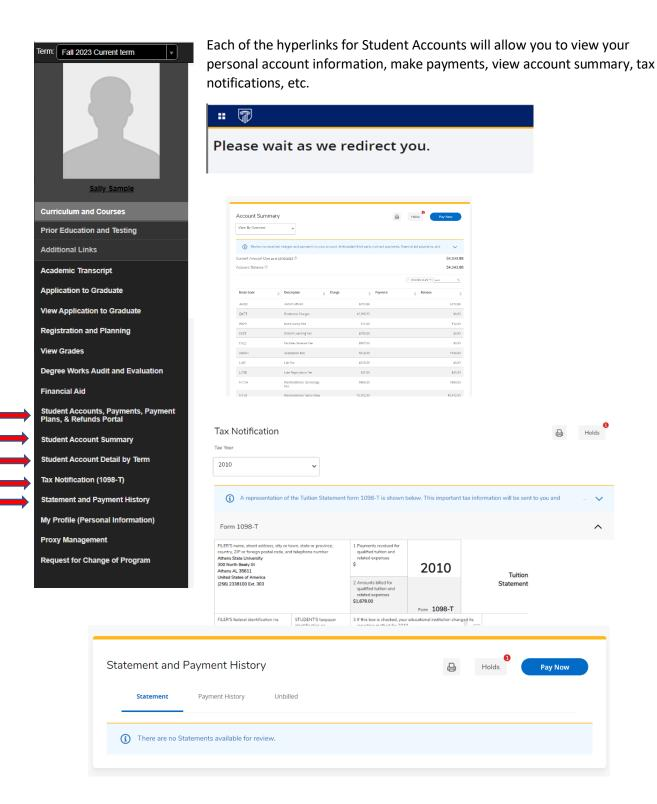
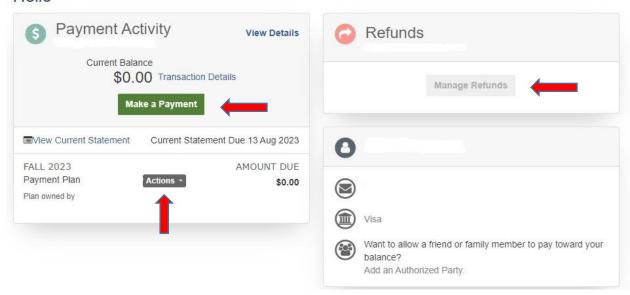
How to View Student Account Information



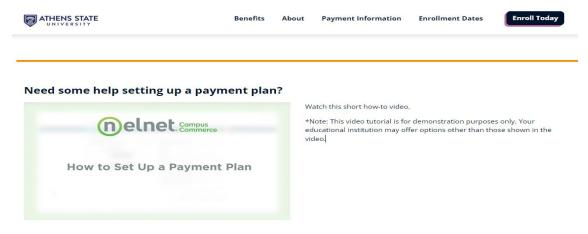
Signing Up for the Payment Plan & Making Payments

Once you have clicked on the <u>"Student Accounts, Payments, Payment Plans, & Refunds Portal"</u> you will be directed to Nelnet where you can see your balance and have the options of making a payment or signing up for the payment plan for the designated semester you have accountlated charges for on your account.

Hello



If you have questions about how the payment plan works, you can find information about signing up at the link that is also on the athens.edu website. https://mycollegepaymentplan.com/athens/



The <u>"Actions"</u> button will appear after you have signed up for the payment plan and need to make any financial changes to your payment plan.

If you need to change where you would like your refunds sent you can click on the "Manage Refunds" button.